

38

29

- Adjustable temperature
- High switching capacity
- Small hysteresis
- Terminals easily accessible
- Clip fixing
- Change-over contact

The mechanical thermostat is used for controlling heating and cooling equipment, filter fans or signal devices. The thermostat registers the surrounding air and can switch both inductive and resistive loads via snap-action contact.

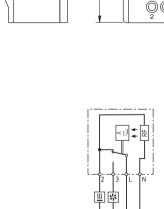
((

Technical Data

Conitab tamparatura difference	Al/ / . 1 Fl/ +-1)*	
Switch temperature difference	4K (± 1.5K tolerance)*	
Sensor element	thermostatic bimetal	
Contact type	change-over snap-action contact	
Contact resistance	< 10m0hm	
Service life	> 100,000 cycles	
Max. Switching capacity, NC	250VAC, 10 (4) A	
	DC 30W	
Max. Switching capacity, NO	250VAC, 5 (2) A	
	DC 30W	
EMC	acc. to EN 55014-1-2, EN 61000-3-2, EN 61000-3-3	
Connection	4-pole terminal for 2.5mm², clamping torque 0.8Nm	
Mounting	clip for 35mm DIN rail, EN50022	
Casing	plastic according to UL94 V-0, light grey	
Dimensions	67 x 50 x 38mm	
Weight	approx. 0.10kg	
Fitting position	variable	
Operating/Storage temperature	-20 to +80 °C (-4 to +176 °F) / -45 to +80 °C (-49 to +176 °F)	
Protection type	IP20	
Approvals	-	
*0		

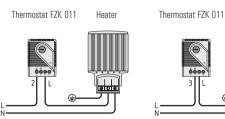
 * Connecting terminal "N" (RF heating resistor) causes the thermal feedback to work and so reduces the switch temperature difference to approx. 0.5K.

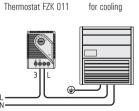
e.g. Filter fan



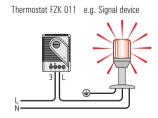
Load 1 = Enclosure heater

Load 2 = Filter fan, Cooling equipment, Signal device





Examples of connection



Art. No.	Operating voltage*	Setting range
01170.0-00	230VAC	+ 5 to +60°C
01170.0-02	230VAC	-20 to +30°C

^{*}operating voltage 120VAC with setting range in ${}^{\circ}\text{F}$ upon request